

Research & Grants Expo March 15, 2023 9:00-12:00

Research Participants

Researcher (School)

Ben Campbell (SEMS, Engineering)

Samantha Gibson (RSBUS, Marketing)

Jasmin Lin (RSBUS, Management)

Ann Summerall-Jabro (SIHSS, Communication & Organizational Leadership)

Anu Tripathi (SEMS, Engineering)

Rika Carlsen (SEMS, Engineering)

Yaohui Wang (SEMS, Engineering)

Rika Carlsen (SEMS, Engineering)

Karen Paulett (SIHSS, Computer and Information Systems)

Natalya Bromall (SIHSS, Computer and Information Systems)

Abdur Shahid (SIHSS, Computer and Information Systems)

Vicki Donne (SNEHS, Education)

Mary Hansen (SNEHS, Education)

Anna Abdulmanova (RSBUS, Finance)

Aleksandra Rebeka (Georgia Institute of Technology)

Ellyn Fritz (Franklin & Marshall College)

Researcher (School)

Ping Wang (SIHSS, Computer and Information Systems)

Sushma Mishra (SIHSS, Computer and Information Systems)

Frank Hartle (SIHSS, Computer and Information Systems)

Abdur Rahman Bin Shahid (SIHSS, Computer and Information Systems)

Peter Wu (SIHSS, Computer and Information Systems)

Diane Igoche (SIHSS, Computer and Information Systems)

Tauhidul Alam (SIHSS, Computer and Information Systems)

Ahmed Imteaj (Southern Illinois University, Carbondale)

Stuart Allen (SIHSS, Communication & Organizational Leadership)

Whitney Moore (East Carolina University)

Timothy Jones (SIHSS, Academic Media Center, Arts & Humanities)

Kihyun Park (RSBUS, Management)

Shu Wang (Zhejiang University of Science & Technology)

Jing Liu (Zhejiang University of Science & Technology)

Mingu Kang (Zhejiang University)

Research Participants

Researcher (School)

Artemisia Apostolopoulou (RSBUS, Marketing)

Dimitra Papadimitriou (University of Patras, Greece)

Ioannis Lianopoulos (Aristotle University of Thessaloniki, Greece)

Nikolaos Theodorakis (Aristotle University of Thessaloniki, Greece)

Yun Chu (RSBUS, Marketing)

Jianyu Ma (RSBUS, Finance)

Sun-A Park (SIHSS, Communication & Organizational Leadership)

Joe Shangguan (RSBUS, Accounting & Taxation)

Judit Trunkos (SIHSS, Social Sciences)

Eliada Griffin-EL (RSBUS, Management)

Norma Juma (Washburn University)

Joy Olabisi (Rochester Institute of Technology)

Zhou Yang (SIHSS, Social Sciences)

Gabriel Moreno (RSBUS, Marketing)

Christopher Plouffe (University Tennessee, Chattanooga)

David Locander (University Tennessee, Chattanooga)

Lisa Beeler (Clemson University)

Researcher (School)

Gabriel Moreno (RSBUS, Marketing)

Christopher Plouffe (University Tennessee, Chattanooga)

David Locander (University Tennessee, Chattanooga)

Lisa Beeler (Clemson University)

Barbara Burgess-Lefebvre (SIHSS, Arts & Humanities)

Cody Havard (University of Memphis)

Jessica Kamerer (SNEHS, Nursing)

Stephen Foreman (SNEHS, Nursing)

Nancy Tamilia (SNEHS, Nursing)

Nadine Englert (SNEHS, Nursing)

Yao Zhang (RSBUS, Accounting)

Hongguo Wei (RSBUS, Management)

Jason Kanov (Western Washington University)

Gavin Buxton (SEMS, Science)

Armand Buzzelli (RMU Director of Campus Recreation)

Hasan Celik (RSBUS, Management)

Audhesh Paswan (University of North Texas)





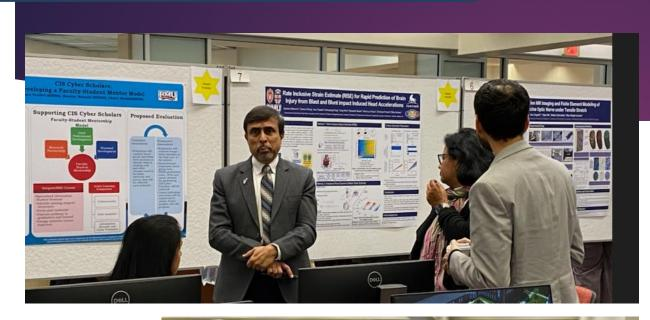




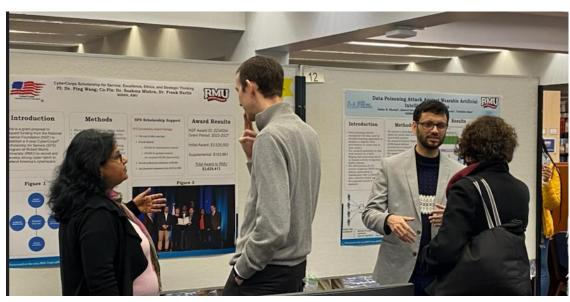


Research & Grants Expo Plaque Award



















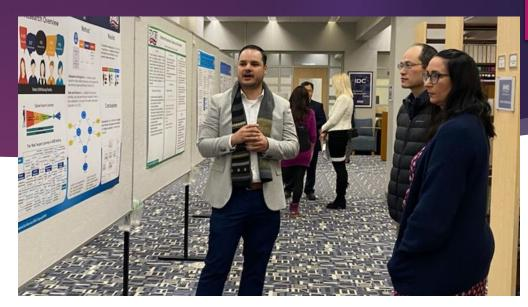


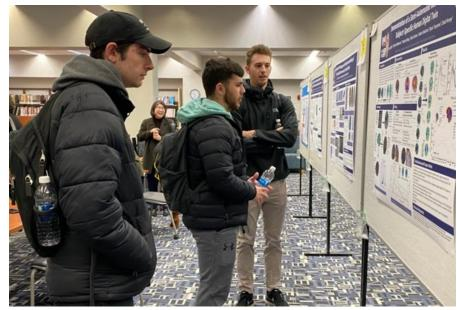

















Research Posters from RMU Schools & RMU Library



& ECONOMIC DEVELOPMENT

Laser Welding of Plastics

Ben Campbell, Ph.D.

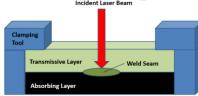
Associate Professor, Department of Engineering School of Engineering, Mathematics and Science Robert Morris University



Introduction

The collaboration between RMU and MECCO began in 2017 to investigate the process of welding plastics with modified marking systems containing high power lasers. RMU is using MECCO facilities to conduct welding research to assist in the commercialization of this process and technology. This collaboration has involved 31 students, mostly as paid interns, resulting in 14 student internships for credit, 3 honors theses, 3 masters theses, and a PhD dissertation research topic for an RMU Lecturer. MECCO is a small company which has hired 7 RMU engineering alums during this time period as application engineers, sales engineers, service engineers, software engineers, and production supervisors.

Transmission Welding



To weld, the parts are clamped under pressure while the laser is absorbed at the interface between an optically transparent and absorbing plastics to create the weld seam. The melted plastic expands and mixes to create the weld then cools to a solid in a few seconds after the laser exposure.

Portable Mini-Welding System


RMU students designed and built a portable mini welding system to take to trade shows, conferences, and customers. It will debut with live demos as part of a MECCO/RMU laser welding workshop at the Penn State Innovation and Emerging Plastics Technologies Conference in June 2023.





Thermal Monitoring

The surface temperature of the plastic can be monitored with a thermal camera during experiments to better understand the heat absorbed by the plastic. The goal is to stay below the threshold for melt on the top transmissive surface, but above the melt temperature and below the lowest threshold for decomposition on the absorbing surface.



Taguchi Process Optimization

A Taguchi process can be performed to look at 3 processing factors with 4 levels using only 16 combination to reduce the number of tests for process optimization. Three samples of each combination were welded to get an average behavior. Upcoming shear testing will give weld strength and find the optimal parameters that produce the strongest welds. The selected parameters for the unfocused 1064nm laser are the laser power, speed of a single line pass and the frequency at which the beam is wobbled back and forth to increase weld width along the weld line. Samples will be sent to Penn State Behrend's plastics technology program for a more detailed material analysis.

Parameter	Level 1	Level 2	Level 3	Level 4
Laser Power	287W	276W	256W	235W
Laser Speed	12mm/s	14mm/s	16mm/s	18mm/s
Wobble Frequency	500Hz	750Hz	1000Hz	1250Hz

Conclusions

This partnership with MECCO has been supported by over \$300,000 in direct funding from MECCO and grants from the State of Pennsylvania and with over \$100,000 of in-kind donations. It has provided research and industry experience for numerous students and has been a pathway to employment for many RMU alumni. MECCO and RMU Engineering plan to continue to grow this partnership.

Carnegie Science Award

This project was recognized with the 2022 Carnegie Science Award for Exemplary Educational/ Corporate Collaboration. Current and former interns attended the ceremony.





Scan the QR code to see the video produced by the Carnegie Science Awards

Acknowledgements

The following current engineering students contributed to this work: Josh Borovich, Natalee Calfo-Carroll, Bella McGregor, Jace Roell, and Bria Jamison. We would like to thank MECCO for their support and lab access for this effort. We thank the PA Department of Community and Economic Development (DCED) for their generous grant through the Manufacturing PA Innovation Program to support our research. Thank you to the Spectroscopy Society of Pittsburgh for the equipment grant for the thermal camera.

Presented at the 2023 R&G Expo @RMU

In the Eye of the Sufferer:

Perceived Motivation of Compassion and Impacts

Hongguo Wei¹ Jason Kanov²

¹ RSBUS, Robert Morris University ² Western Washington University

Introduction

The sufferer's (receiver) perception of the compassion giver's motives is absent (Dutton et al., 2014)

- 1) The appraisal process may determine the actual responses of the observer (Atkins & Parker, 2012).
- 2) Not only voluntarily personalized behavior is involved, but also forcible and impersonalized institutional behavior (ZUCHOR, 1987).

Other-orientation (concern for others) and selforientation (concerns for oneself) coexist in the person engaging in prosocial behavior (De Drou & Nauka, 2009; Valsh et al., 2016).

<u>Research question:</u> How does a sufferer's perception of the compassion giver's motivation affect the sufferer's subsequent experience at work?

Figure 1 Theoretical Model

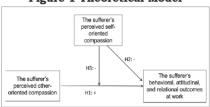



Table 1 Summary of Studies

Pilot studies (1-2) Collected compassion stories (MTurk; business students)	Examine whether the motives in compassionate acts are more complicated than the pure other-orientation. How sufferers' perceptions of a compassion givers' motives related to their experiences of compassion.
Study 1 Recall design (employed workers; N=186)	Examine the role of the sufferer's perceived self-oriented vs. other-oriented motives and their impact on the sufferer's positive experience at work.
Study 2 Vignette-based experimental design (Prolific: N=229)	Validate the relationship between the sufferer's perceived self- orientation vs. other-orientation in compassion, and how the sufferer's expected compassion plays a role.

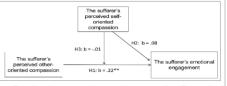
Study 1 Results

Figure 2 Other vs. Self-Orientation




Self-oriented and other-oriented compassion are independent and coexist.

Figure 3 Model Results



But the three-way interaction was significant (b = -.26, p < .05).

Figure 4 Three-way Interactions



Study 2 Results

Table 2 Analysis Results

Variables	Emotional engagement		Affect-based trust		Job satisfaction	
	b	SE	b	SE	b	SE
Frustration	.01	.08	.06	.07	.01	.07
Grief	18	.11	11	.10	20	.11
Perceived other-oriented	1 34***	.10	1.32***	.08	1.31***	.09
motives (POO)						
Perceived self-oriented motives (PSO)	62***	.09	61***	.08	62***	.09
Expected compassion (EC)	.11*	.05	.12**	.05	.09	.05
POO x PSO	.93***	.19	1.18***	.16	.98***	.19
POO x EC	.23*	.10	.21*	.08	.23*	.09
PSO x EC	20*	.10	21**	.08	28**	.10
POO x PSO x EC	.37	.19	.18	.17	.30	.19

Figure 5 Interaction Plots

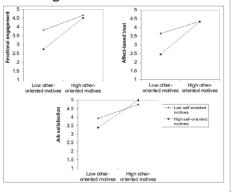



Figure 6 Additional Analyses



Conclusions

- Sufferers are not passive recipients of compassion. Understand compassion appraisal from the sufferers' perspective (Alkins & Parker, 2012).
- Self-oriented motives may comingle with other-oriented motives in any instance of compassion, which does not necessarily compromise compassion's efficacy.

Practical Implications

- It is ok for employees/organizations to have self-oriented motives for engaging in compassion as long as they also have high other-oriented motives.
- For employees/organizations with too much emphasis on self-orientation, it is important to bring in other-orientation.
- Cultivate and convey feelings of empathic concern when displaying compassion interpersonally and when designing and implementing compassionate systems and structures.

References

Atkins PW and Parker SK (2012) Understanding individual compassion in organization The role of appraisals and psychological flexibility. Academy of Management Review, 37: 524–546.

De Dreu CK and Nauta A (2009) Self-interest and other-orientation in organizational behavior: Implications for job performance, prosocial behavior, and personal initiative. *Journal of Applied Psychology*, 94: 913–926.

Dutton JE, Workman KM and Hardin AE (2014) Compassion at work. Annual Review of Organizational Psychology and Organizational Behavior, 1: 277–30.

Vaish R, Liao QV and Bellotti V (2018) What's in it for me? Self-serving versus otheroriented framing in messages advocating use of prosocial peer-to-peer services. International Journal of Human-Computer Studies, 109: 1–12.

Zucker LG (1987) Institutional theories of organization. Annual Review of Sociology, 13: 443–464.



Demonstration of a Semi-Automated Workflow for Subject-Specific Human Digital Twin






Anu Tripathi^{1,2}, Sushan Nakarmi¹, Yaohui Wang¹, Rika Carlsen¹, Adam Sokolow³, Ryan Terpsma³, Chad Hovey³

¹Robert Morris University, ²University of Wisconsin-Madison, ³Sandia National Laboratories

Introduction

Computational head modeling is a powerful tool for understanding the mechanisms, risk assessment, and mitigation of traumatic brain injury (TBI). High anatomical variations among individuals hinder translating conclusions drawn from studies based on population average models. The goal of this study is to develop a nascent workflow for automated and personalized military TBI assessment which can provide more insight into the specific location of injuries within the brain by considering a person's unique brain anatomy.



Methods

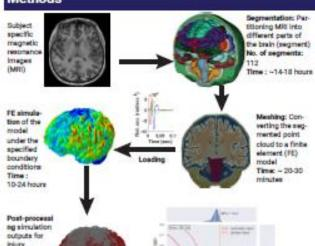
locations and

severity based

on cellular thresholds for

Time: ~ 5-8 hours

injury



Workflow for subject specific 3D finite element model generation:

Segmentation

Automated	Semi-automated
 Atlas based brain and skull segmentation using machine learn No. of segments: 110 	
•Time: ~ 10 -12 hours	-Time: ~ 4-5 hours



migrantiation.



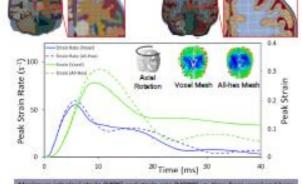


CSF segmentation

claims; Jeffrey, et al. PROC SPR 5017, Vol. 10137, 580-886

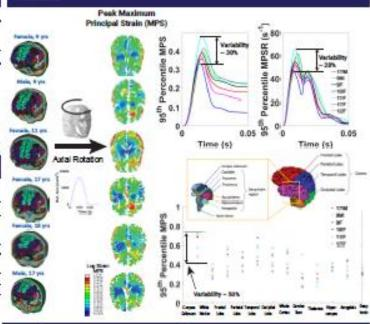
Meshing

(Fast, automated)	All- Hexahedral mesh (Most accurate, semi-automated)
•Time: ~ 20 - 30 minutes	•Time: ~ 4-5 hours
 Implemented in MATLAB with anisotrop assignment and region of Interest (ROI) analysis 	Performed on CUBIT Automation under progress
 Jagged edges between segments 	 Smooth interfaces
All elements perfect cube	 <1% distorted lements (0.1 < Jacobien < 0.5)
•No adaptive meshing	Adaptive meshing
 Higher number of elements (2.5 million) 	 Lower number of elements (1.5 millio



featimum principal strain (MPS) and strain sets (MPSR) vs. time from your and has hedral mesh models under easist rotations

Results



Conclusions and Future Work

- Our simulations show that individual anatomical variations lead to approximately 30%. variability in strain and strain rates magnitudes in the entire brain, and approximately 50%. variability in ROI specific strains
- We have developed a semi-automated workflow to generate subject-specific FE models for
- Current work focuses on automating the entire workflow and providing an opensource. platform for FE modeling and predicting mTBI risk
- -Future work aims to investigate the effect of different anatomical features on mTBI risk (head size, skull shape, gyrification) to understand the level of details required for accurate mTBI risk.
- This effort aims to provide automated and efficient patient-specific care to the general population

Acknowledgments

This material is based upon research supported by the U. S. Office of Haval Research under PANTHER swant number N000140112044 through Dr. Timothy Bentley and by a grant from the University of Wisconsin-Madison Office of the Vice Chancellor for Research and Graduate Education and the UW Attitution Separatment funding provided through Dig 10 Athletic Media Revenue (136-AA)3075, 136-AA)3076, 136-AA)3077, and 136-AA)3078).



High Resolution MR Imaging and Finite Element Modeling of Porcine Optic Nerve under Tensile Stretch

Anu Tripathi^{1,2}, Yijen Wu³, Walter Schneider⁴, Rika Wright Carlsen¹

¹Robert Morris University, ²University of Wisconsin-Madison, ²University of Pittsburgh, ⁴University of Pittsburgh Medical Center Children's Hospital

A) Fixed porcine ON between the eyes and the

optic chlasm, B) ON fastened between the

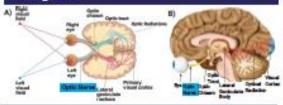
Introduction

Lack of efficient clinical treatments after traumatic optic nerve injuries (TON) results in nearly 30% of the victims left blind in the injured eye. To improve this outcome, we need to improve our understanding of the bio-mechanical response of the optic nerve (ON). Currently, we have limited knowledge of the micro-structure and mechanical behaviour of tissues in the optic nerve. This study aims to investigate:

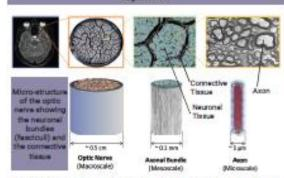
- The micro-structural arrangement of neuronal bundles (fasciculi) and the surrounding connective tissues in the optic nerve using high resolution magnetic resonance imaging (MRI).
- The deformation and failure response of the CN using high resolution MRI under stretch and finite element (FE) modeling.

The acquired MRIs are used to develop a detailed 3D FE model of the porcine ON that is validated against experimental stretch data and is used to investigate the response of the ON under traumatic loading.

Background




Schematic of visual pathway showing optic nerve (a) axial view, (b) southal view



Goat: Image the neuronal and connective tissue pathway from the optic nerve head to the optic chiasm and develop a 30 finite element model to investigate the biomechanics of ocular trauma

Experimental Setup



A)Tension platform mounted in 7 Tesia MRI scanner, B) ON chamber at the center of the coil, and C) custom clamps designed to prevent optic nerve allp

- The custom experimental platform allows for A) simultaneous MR imaging while strething the ON N
- -Device consists of a cantilever tube and rod which is connected to a stepper motor and a linear actuator controlled by Arduino microcontroller for displacement-controlled stretching of the ON
- Sections of the device within the scanner are built entirely of non-magnetic materials
- ON sample is submerged in Fomblin-Y oil to prevent sample dehydration and to reduce imaging artifacts at the ON surface
- Fixed ON is housed within a sample chamber and clamped using custom designed clamps

Computational Modeling



Discontinuous connective tissue walls allowing fasciculi branching

Details of the finite element mode

Pyrameteritis Mouto Deergo Pured Inc. 3" cetter Ogden Model

 $W = \frac{\partial u}{\partial z^2} (J_1^0 + J_2^0 + J_3^0 - 2) + \frac{u}{2} (J - 1)^2$ J = declared a principal answers J = definition stem

a national parameter				
Tlause .	y (80%)	- 6	R(SFs)	
Date	957.A	22.95	0.1	
connective Thase	957.4	22.95	0.1	
Alexandral Woman	10.00		4.44	

- . No. of elements: 2.15 million
- Size of ON: 5 mm x 3.2 mm x 3.2 mm
 Boundary Condition: Displacement controlled stretch at 0.1 mm/sec up to 20 mm
- The material properties were obtained from literature [1, 2]

Segmentation showing the outer dural surface, connective tissue and neuronal tissue (fasciculi)

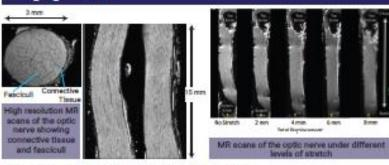




Finite Element Modeling of the DN stretch showin stress concentration in the connective tissue

Studies, 2016, et al. Aust. Comput Medicule Ring. 27.4 (2006) 1187-128.
 Wang, Stanfel et al. Investig. Optification! Va. Sci. 37.10 (2016) 1076-4079.

Imaging Results



- ·High resolution MR imaging of the ON (29 µm x 29 µm x 29 µm)
- -Unstreched ON images provide the micro-structure of the neuronal bundles (fasciculi) and the surrounding connective tissue
- MR images at different stratch levels show the local deformation of the fasciculi and the connective

Conclusions and Future Works

- -We developed an MRI competible test setup and protocol to image the ON under stretch.
 -The high-resolution images show the branching in fasciculi pathway of the ON for the first time using MRI.
- Current work focuses on MR imaging of the ON under tensile stretch to elucidate the failure response of the ON sub-structures
- The 3D FE model is being validated against the stretch experiment and the validated model will be used to study the mechanical response of the ON under traumatic loading for improved design of interventions after TON

Acknowledgement

We would like to acknowledge our undergraduate neaearchers: Chidubert: Opele, Jeroffer Weisberg, Dylan Parker, Thomas Beckler-Strusswelld, William Henderson, and the sector design team from Spring 2019. This work is appointed by CSMSP Visual Bestroaden Program contract Will Visial Part on the Contract Will Visial Part of the Con



Rate Inclusive Strain Estimate (RISE) for Rapid Prediction of Brain Injury from Blast and Blunt impact Induced Head Accelerations



Sushan Nakarmi', Yaohui Wang', Anu Tripathi', Wengiang Fang', Yang Wan', Haneesh Kesari', Alice Lux Fawzi', Christian Franck', Rika Carlsen'

*Department of Engineering, Robert Morris University, Moon Township, PN, *School of Engineering, Brown University, Providence, RI: *Department of Mechanical Engineering, University of Wisconsin - Madison, Williams, Williams



Background

To reduce the risk of traumatic brain injury (TBI) from blast and blunt impacts, we must first fully understand how mechanical loads to the head translate to deformation-induced cellular damage. The complex loading conditions in these events make it challenging to determine which characteristics of these loading events cause the most injury and lead to the greatest risk of long-term impairment. The goal of this work within the PANTHER program is to rapidly predict brain injury through physics-informed models. By identifying the loading conditions that lead to the greatest risk of injury, we can begin to develop new targeted approaches to reduce the risk of injury to the warfighter.

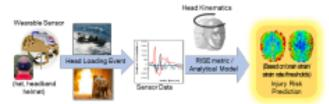


Figure 1: Workflow of predicting brain injury from head impacts.

Computational Methods for Estimating Brain Strain

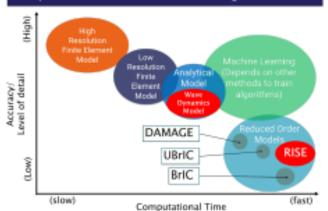


Figure 2: Comparison of different computational methods of estimating brain strain.

Method 1: Rate Inclusive Strain Estimate (RISE)




a, b, c = fitting parameters (based on rotating direction).



2021

Example He



Helmet drop test Example loading profile Fahlatedt et. al. Ann Blomed Eng., 2021

TRUM A. DIRECT PUREL	Se announce i o	1 140 140	at op reas are		A LINE OF THE REAL PROPERTY.
	FEA	RISE	Brick	UBriC	DAMAGE
Peak Strain Rate			62.20%	26.10%	67.40%

 $x = \mathbf{peak} \log \mathbf{a}$ rithenic etrain or etrain rate (x^{-k})

as a peak angular relocity (rad/s)

 $\alpha = \text{penk angular acceleration (krad/<math>\gamma^2$)}

	a	- 0	0
Peak Strain	0.5831	113.6	0.556
ak Strain Rate	1.746-00	0.1497	0.2963

Workle W. Books alone according to all halomat door local colors of the

Peak Ang Vel (rad/s) · Voluntary Head Motions Mon-concussive Sports Impacts Concussive Sports Impacts Figure 3: Head kinematic data from published studies overlaid on peak strain predictions from RISE

Limitations of RISE: Only accurris for acceleration, not deceleration Based on results of 2D FE models.

Sabler et. at. Am Stomed Eng., 2018 . *Sabler et. at. Am Stemed Eng., 2019 Method 2: Analytical Wave Dynamics Model Strain Estimate

Model the brain as incompressible material: By solving the equation

Analytical solution:

GEOMETRY: Brain and skull are simplified as an infinite rigid cylinder and hollow cylinder, respectively

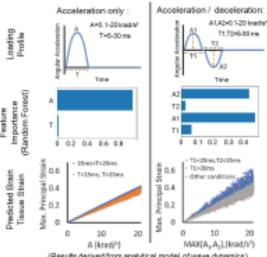
- MATERIALS: Brain is homogeneous, isotropic, incompressible, linear elastic solid and skull is a rigid solid
- INTERFACE: Brain outer surface is rigidly bonded to the skull's interior sur-
- LOADING: Angular acceleration applied to the skull. ASSUME small deformation and plane strain conditions for the problem.

e (m)_{ang} 0:04 -0.004Figure 4: Brain tissue displacement prediction

from analytical solution

Advantage: Accounts for complex loading conditions Limitations: Simplified geometry and material properties

Critical Kinematic Parameters



(Results derived from analytical model of wave dynamics)

Angular Acceleration (Linear relationship with strain magnitude) Secondary Importance:

Pulse Duration (Causes larger strain at pulse duration -20 ms, i.e., shear wave travel time from brain surface to center & back)

Conclusions

- RISE shows that angular acceleration and angular velocity both con-
- Analytical wave dynamics model shows that maximum principal strain (MPS) increases with angular acceleration and that shear wave interactions in the brain increase MPS for a particular accelera-
- These results can be applied to the development of protective equipment and fast prediction of injury for a given head kinematics

Acknowledaments

This material is based upon research supported by the U. S. Office. of Naval Research under PANTHER award number N000142112044 through Dr. Timothy Bentley.



CIS Cyber Scholars: Developing a Faculty-Student Mentor Model



Karen Paullet (SIHSS), Natalya Bromall (SIHSS), Abdur Shahid(SIHSS)

Introduction

The Computer and Information Systems (CIS) Department will establish the CIS Cyber Scholars Program to equip low-income, academically talented community college transfer students with a demonstrated financial need with the financial, academic and practical support to advance into STEM careers or graduate school.

> Objective 1: Recruit 30 lowincome, academically talented undergraduate students into the CIS Cyber Scholars Program.

> Objective 2: Through the CIS Cyber Scholars Program, 100percent of scholars will graduate with a STEM degree.

Objective 3: Through the CIS Cyber Scholars Program, 90 percent of enrolled scholars will enter STEM careers or graduate programs.

Objective 4: Institutionalize effective practices to support transfer students which promote their success in computing majors and careers.

trajectory

Supporting CIS Cyber Scholars Faculty-Student Mentorship Model Joint Professional Development Research Personal Partnership Development Faculty-Student Mentorship Active Learning IntegrateRMU Course Component Specialized Orientation Student Seminar Cybersecurity Identify existing support structures Form peer networks Discuss pathway to Data Analytics graduation and beyond Design tentative course

Proposed Evaluation

Formative Assessment

 Evaluators will conduct focus group interviews with students to identify what is working well and what changes need to be made.
 Interview and survey data will be collected each semester

Summative Assessment

- Evaluators will evaluate longerterm outcomes in the final year of the project.
- Questionnaire responses, focus group data, STEM graduation rates, GPAs and career interest for graduating CIS Cyber Scholars. will be collected.
- Select individual interviews will be conducted to obtain deeper insights into the program.



Information

Security and

Cyber Forensics

The Wicked Problem of the Global COVID-19 Vaccine Rollout

RMU

Aleks Rebeka (Georgia Institute of Technology), Anna Abdulmanova (RSBUS, Robert Morris University), Ellyn Fritz

Research Question and Context

Broad Research Question:

 How did COVID-19 vaccine makers make sense of their role in the pandemic and manage their relationships with various stakeholders?

Sensemaking:

- Companies need to make sense of surprising and challenging events
- It is a socially constructed process of creating meaning and enabling action (Christianson and Barton, 2020)

Context

- The COVID-19 pandemic allows us to advance theory of sensemaking because it is a wicked problem:
- The issue has no precedent
- It is constantly changing
- It involves many stakeholders
- There is no indication of a right answer (Camillus, 2008)

Methods and Data

Method:

- An inductive multiple-case study
- Iterating between data analysis and theory development

Data:

- Sample: Four COVID-19 vaccine makers
- Publicly available data:
- Company press-releases
- Financial reports (10-k, 10-q)
- · Conference calls with investors
- CSR and ESG reports
- Social Media (Twitter)
- Time period: Jan 2020-May2021

Background Theory - Relevant Literature

Organizational Sensemaking and Identity:

- Weick 1993 & 1995; Gioia and Thomas 1996; Maitlis 2005; Maitlis and Christianson 2014
- Dutton and Dukerich 1991; Hatch and Schultz 2002; Brickson 2005 & 2007; Gioia et al 2013

Corporate social responsibility and stakeholder management:

 Mitchell et al 1997; Pater and van Lierop 2006; Basu and Palazzo 2008; Carroll and Shabana 2010; Scherer et al 2013; Bundy et al 2013

CSR communication:

Morsing and Schultz 2006; Grant and Nyberg 2011; Castello et al 2013; Crane and Glozer 2016

Theoretical Model



Pactors:

- Strategie and financial considerations
- Organizational identity
- Power and other characteristics of stakeholders
- Issue at stake

Key elements:

- Slow loop (blue): Companies make sense of "who they are" in the pandemic and enable action: major decisions about vaccines and official communication
- Fast loop (green): Companies respond to specific stakeholder feedback

Companies in the Study



- Not-for-profit pricing model
- Prioritized interests of customers over investors
- First deal with COVAX resisted a pushback from EU on shipment delays (consistent identity)
- Not-for-profit pricing model

pushback from investors

- Prioritized interests of customers over investors
- No polyphony in communication but lack of transparency
 Shifting identity as a result of repeated

Pfizer

moderna

- For-profit pricing model
 Prioritized interests of in
 - Prioritized interests of investors and customers
 - Singular identity no polyphony in communication
 - 3-tiered pricing model
 - Prioritized interests of investors and customers
- Possible multiple identities polyphony in communication
- Repeated pushback from key stakeholders (US govt and investors)

Contributions

Organizational sensemaking:

- Introduced a double-loop model of sensemaking to distinguish between responsibility and responsiveness
- Proposed that the fast and slow loop affect each other:
- Response to stakeholder feedback depends on how companies make sense of "who they are"
- Companies' interpretation of "who they are" evolves as they get more feedback from different stakeholders and adjust their actions and communication as a response

CSR communication and stakeholder management:

- Observed significant heterogeneity in communication and in how companies responded to stakeholder feedback
- Proposed that polyphony in early communication would allow for a wider range and a more flexible response to stakeholder feedback

Implications

- Understanding organizational sensemaking during the COVID-19 pandemic is useful beyond the pandemic as most strategic issues are wicked
- Dealing with constantly changing and conflicting expectations of multiple stakeholders is a new normal for all companies

This research was supported by Franklin & Marshall College through a Hackman scholarship for Ellyn Pritz

Data Poisoning Attack Against Wearable Artificial Intelligence Systems



Abdur R. Shahid*, Ahmed Imteaj+, Peter Y. Wu*, Diane A. Igoche*, Tauhidul Alam^
*SIHSS, RMU, +SIUC, ^LSU Shreveport



Secure Intelligence Group

Introduction

- Data poisoning attacks manipulate the data used by machine learning algorithms to mislead or degrade their performance or create bias in their output.
- The research presented in this work focuses on a label flipping data poisoning attack on human activity recognition (HAR) systems.
- The effectiveness of a Knearest neighbors (KNN)-based defense mechanism in combination with a hybrid data collection model against the proposed attack is also assessed.

Methods


- We present a label-flipping attack for multi-class sensorbased HAR systems.
- We extend K-Nearest Neighbor (KNN)-based defense mechanism to evaluate the proposed attack.
- We empirically evaluate the effectiveness of the proposed attack and defense mechanisms.
- Implementation: Multi-layer Perceptron, Decision Tree, Random Forest, and XGBoost in a blackbox setting.

Results



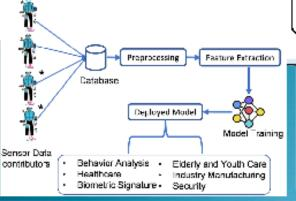
CERACY OF THE RECOVERED DATASET APTER ADDITING THE DEPEKSE

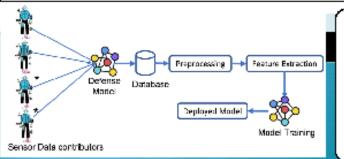
ACCURACY ON THE POISONED DATASET (IN %)



Conclusions

- The open structure of HAR systems allows adversaries to inject poisonous data to disrupt the recognition process.
- The paper investigates the label-flipping data poisoning attack on wearable-sensor-based HAR systems.





Bibliography

A. R. Shahid, et al., "Label Flipping Data Poisoning Attack Against Wearable Human Activity Recognition System," 2022 IEEE Symposium Series on Computational Intelligence (SSCI), Singapore, Singapore, 2022



Create With VR **Dr Timothy Jones**



RMU Academic Media Center (SIHSS), Society for Animation Studies (SAS) Society of Motion Picture and Television Engineers (SMPTE)

Introduction

In June 2022 the Academic Media Center received a grant from Unity and Meta Immersive Learning to support virtual reality learning with the Meta Quest 2 Head Mounted Display (HMD).

We are happy to share with interested faculty an exciting training provided by Unity to implement VR in the classroom everything from "Why VR?" to how to design a university course using VR development - like the Create With VR curriculum.

New Student Experiences



Students in Prof. Andrew Ames' 4D Studio (ARTM 1022) exploring Oculus Go

Applications

Virtual Reality and other immersive technologies are becoming central to a range of industries globally, but especially here in Pittsburgh - from professional sports and medical simulation to real estate.

VR HAS THE POTENTIAL TO

23 million jobs by 2000."

\$1.5 trillion to the global economy by 2000."

Full Dome Display



Students in Prof. Christine Holtz Digital Photography (ARTM 3300) in the AMC dome 2.0

Meta Quest 2



The AMC received 13 Quest 2 headsets for use by all RMU. faculty, students and staff.

Resources

TIPS FOR GET STARTED

Make sure you have headsets, internet access, and resi-time 3D software like Unity on hand to get started teaching with VR.

JOIN THE COMMUNITY

GET THE RIGHT TOOLS 3 TAKE A FREE COURSE Create with VR course to learn how to deliver effective VR education and get access to

> INSPIRE LEARNING yourself and your students, plus find inspiring examples of VR in action across industries.

Join an RMU training cohort at: https://create.unitv.com/createwith-vr-for-educators

Next Steps

Expanding Virtual Reality (VR) technologies in a classroom and residential setting at RMU has the potential to add unprecedented depth and breadth to our campus learning environment:

- Granting students access to real and virtual spaces
- Expanding imagination, creative thinking, and problem solving skills.

Providing inclusive access to VR hardware and the Unity development environment.

Regardless of identity, background, discipline, or professional objectives

Results in learners who are both savvy consumers and innovative producers of the experiences that will increasingly shape how we all live and learn in immersive worlds.



Matching Intra-functional Integration with Inter-firm IT Link to Facilitate Flexibility for Customers



Kihyun Park

Department of Management, RSBUS

Introduction

This study aims to suggest a moderated mediation model addressing how internal integration interacts with information technology (IT) link with external customers to meet customer needs more efficiently and effectively.

Figure #1



Methods

By integrating the previous literature, this study suggests a theoretical framework and tests the proposed hypothesis using data collected from 268 manufacturing companies worldwide.

After conducting confirmatory factor analysis, Cronbach's alpha, average variance extracted, and combination reliability are checked to verify convergent and discriminant validities.

To test the four hypothesized relationships, hierarchical regression analysis is carried out.

Table #1

	Strategic flexibility			Costomer satisfaction		
	Model 1	Model 2	Model 3	Model 4	Model 5	Model 6
Constant	3.399	2.783	2.559	3.564	2.786	2.341
Firm size	-0.002	-0.013	0.001	0.005	-0.008	-0.006
Internal integration		0.224^{***}	0.190^{**}		0.283 ***	0.247***
Strategic flexibility						0.160**
IT link with customers			$0.113^{\pm \times}$			
Internal integration*			0.121*			
IT link with customers						
R;	0.068	0.114	0.157	0.088	0.160	0.182
Adjusted R ²	0.054	0.097	0.134	0.075	0.174	0.163
ŀ	4.818***	6.725***	6.927***	6.381***	9,970***	9.650***

Results

The results of this study reveal that internal integration plays a very important role in promoting customer satisfaction directly and indirectly by enhancing the ability to meet customers' flexibility needs.

Conclusions

By combining IT connectedness with external customers with internal capability, this study provides valuable insights into how manufacturing firms apply internal integration more effectively to enhance customer satisfaction.



A cross-cultural analysis of product meanings in sport licensing

RMU POSSERT MONRIES

ACCREDITED Artemisia Apostolopoulou, RSBUS, Robert Morris University, USA
Dimitra Papadimitriou, University of Patras & Yannis Lianopoulos, Aristotle University of Thessaloniki, Greece

Purpose of Research

- To explore whether meanings embedded in sport licensed products are culturally transferable by examining the applicability of the MSLP scale across 4 countries: Greece (250), Poland (290), Portugal (101) and USA (235).
- To test a model using product meanings as a predictor of post-purchase satisfaction and consumers' intentions to buy and wear team licensed products in the future.



Literature Review

- Sport licensed products are carriers of meanings that are functional, experiential and symbolic in nature, and hold value that extends beyond the products' utility and performance (Apostolopoulou et al., 2010; Kwak et al., 2015; Kwon & Kwak, 2014).
- The Meanings in Sport
 Licensed Products scale
 (Papadimitriou &
 Apostolopoulou, 2018)
 identifies five sources of
 meaning of sport licensed
 products: Experience,
 Socialization, Aesthetics,
 Personal history, and Locality,
 and can help predict WOM
 and purchase intentions.
- Consumers' cultural background may influence their perceptions of product value (Karana, 2010; Wallendorf & Arnould, 1988).
- The context in which a product is consumed could affect the specific meanings embedded in that product (DeBerry-Spence, 2008).

Study Participants

- N=876 sport consumers who had bought sport licensed merchandise of their favorite team in the past 12 months.
- Study participants were in their majority males (67.1%), between 18 and 24 (58%) and 25 and 34 (31.4%).

Main Findings

- The MSLP scale had good psychometric properties with significant loadings and evidence of discriminant and convergent validity in pooled and independent national contexts.
- The baseline model remained identical across the four countries with all 17 indicators producing satisfactory loadings to the initial factors.
- With few exceptions, the proposed relationships were significant and positive across all study participants, regardless of their country of origin.



Contributions

- Enrich our understanding of the value of sport licensed products by identifying sources of product meaning that remain relevant across the 4 countries.
- Guide licensing executives, especially those of global sport properties, in their brand positioning and sales campaigns, which should incorporate themes of emotional connection with one's favorite team and special people, camaraderie among team supporters, and connection with the local area.

Testing the Geopolitical Theory of European Countries'

Soft Power Use

Judit Trunkos, PhD

SIHSS, Robert Morris University



Introduction

Soft power has been defined as the ability to achieve goals using persuasion and attraction (Nye 2011).

To answer the question, why some democracies use more soft power than others, this article turns to a theory based on geopolitics.

Methods

Based on Trunkos (2020), the dependent variable was created

- Separating Soft Power Actions and Soft Power Resources (Figure 1)
- Recoding the ICEWS event data into two categories, either as a soft power action or as a hard power action, and then calculating the soft power action percentage over the total power usage (Figure 2)

Theory and Methods

The theory implies that when there is the perception of threat, the political elite creates a narrative that focuses on national security and the country starts to rely on a higher level of soft power in order to balance against the threat.

Using statistical analysis of 29 European democracies, this article looks at the impact of geopolitical threat on democracies' soft power reliance.

H1: Democratic countries with more geopolitical threat use more soft power actions than countries with less geopolitical threat.

Figure 1. New Classification of Foreign Policy Instruments Based on the Separation of Resources and Actions into Soft Power and Hard Power Categories

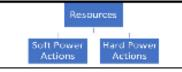



Figure 2. 15 Democracies' Soft Power Action % for the time frame 1995-2010



Results

For the time-period of 1999-2010, the results reveal that geopolitical threat is a statistically significant variable which boosts soft power use.

This result provides a strong explanation to why Finland, Austria, Hungary, Germany use a high level of soft power each year while countries with lower geopolitical threat scores such as Ireland and Turkey do not.

Conclusions

The findings provide answers regarding countries' alliancebuilding processes as well as suggest that the three main paradigms of international relations, namely Realism, Idealism and Constructivism, are more compatible than previously stated.

NOTE: This article was first published in the Journal of Political Power in 2022 and later selected to be part of an edited book by Gallarotti in 2023 titled "Alternative Paths to Influence. Soft Power and International Politics."

The book earned Joseph Nye's endorsement from Harvard University.

Bibliography

Nye, J.S. (2011). Future of Power. New York: Public Affairs.

Trunkos, J. (2020). Comparing Russian, Chinese and American Soft Power Use: A New Approach. Global Society, 1-24.



External Enablers and Entrepreneurial Ecosystems: The Brokering Role

Of the Anchor Tenant in Capacitating Grassroots Ecopreneurs

Norma Juma, Ph.D., Joy Olabisi, Ph.D., and Eliada Griffin-EL, PhD.
(Washburn University, Rochester Institute of Technology, RSBUS-Robert Morris University)



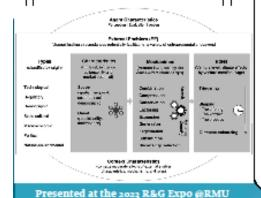
Introduction

We study how environmental enablers, specifically disruptive ecological shifts, and subsequent regulatory activity, led to the formation of a local ecopreneur ecosystem in Kenya and how this process was facilitated by the brokerage role of an international NGO.

Research Question:
"How do environmental changes invoke systems that enable ecological venture creation in a resource-constrained setting?

FIG. 1: External Enablers

"External enablers" are outside forces that 'disequilibriate' environmental conditions which enable venture creation. (Davidsson, 2015, 2020, 2022)



Methods

We draw from the entrepreneurial ecosystem literature, and using strategic network perspective to conceptually map salient interorganizational ties, multilevel engagement, and resource generation.

Data Collection: Multi-level, Purposive Sampling Framework



FIG. 2: Qualitative Grounded Theory Analysis

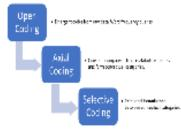
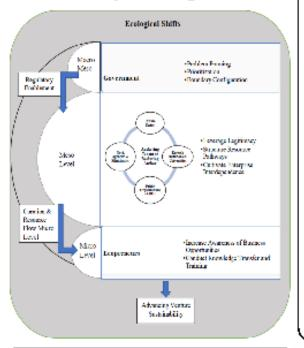


FIG 3: Enabling the Entrepreneurial Ecosystem Emergence



Conclusions

Forthcoming 2023
Publication in Strategic
Entrepreneurship Journal
Special Issue *

- "Environmental Change, Strategic Entrepreneurial Action, and Success."
- This is the first study to use the external enabler framework to examine the emergence of venture-creation on a systems level.
- This study emphasizes that the "emergence point" of the entrepreneurial ecosystem can be identified at the interaction of external forces and strategic actors.

Results

Ecosystem emergence is facilitated by two dynamics:

 Regulatory Enablement: The "stage-setting" by regulatory actors to enable the coordination activities of the core organization, or anchoring tenant.

RE is carried out through 3 processes: a) problem framing, b) prioritization, and c) boundary configuration.

- Brokering Anchor: The connecting activity of the anchoring tenant that forms the ecosystem network.
 Three processes:
- a. Micro-level capacitation
- Meso-level network curation and resource mediation
- Advancing venture sustainability



Behavioral Responses to Taxation and Enforcement

Zhou Yang, Department of Social Sciences, SIHSS

Abstract

This paper develops a theoretical model to examine how taxpayers respond to income taxation and enforcement. The study focuses on tax evasion behavior and avoidance behavior. It is important to understand how tax policy and enforcement directly affect each type of behavior as well as any indirect effects that ripple through to the other type of behavior. The findings have important implications for tax enforcement.

Background and Motivation

- Conventional wisdom suggests that eliminating avoidance opportunities can reduce loopholes and increase revenues and efficiency.
- Similarly, efforts to reduce evasion are often assumed to increase the tax base.
- These results may not hold depending on the interaction between avoidance and evasion behavior.
- Avoidance behavior may generate positive externalities.
- Behavioral responses to taxation and enforcement vary across individuals.

Purpose of the Paper

- Explore behavioral responses to taxation and enforcement
- Investigate the interaction between avoidance behavior and evasion behavior
- > Examine heterogenous responses to tax enforcement

Theoretical Model

> Taxpayer's Problem:

$$\max_{A,E} U = V(X) + u(A, E)$$
s.t. $X = L - \tau (L - \alpha A - E) - A - p\tau (\beta + 1)E$

A: donations to charity (avoidance)

E: underreported income (evasion)

X: consumption good

 α : allowable deduction (share of donations)

 τ : tax rate

p: probability of being audited

 β : penalty on unpaid taxes

Results Summary

- Enhancing tax enforcement discourages tax evasion behavior, but does so at the cost of reduced donations to charity if $U_{FP} > 0$ and $U_{AF} > 0$.
- Enhancing tax enforcement has no impact on tax evasion if $U_{AE} < 0$ and $U_{AE}U_{AP} = U_{AA}U_{EP}$.
- Increasing the tax rate encourages both evasion and avoidance behavior for taxpayers with moral costs if $U_{A\tau} < 0$ and $U_{AE} > 0$.
- Increasing the tax rate encourages evasion but reduces avoidance behavior for taxpayers with moral costs if $U_{A\tau} > 0$ and $U_{AE} < 0$.
- Increasing the scope of deductibility reduces evasion behavior while encouraging donation behavior for taxpayers with moral costs of evasion if $U_{AE} < 0$.

Conclusion

- Evasion and avoidance responses to tax enforcement are interdependent.
- Tax policies aiming to reduce avoidance opportunities alter evasion behavior.
- Responses to taxation and enforcement depend on risk preferences.
- Tax enforcement should take into account the potential substitution between evasion and avoidance.



Studying Disney

Dr. Cody Haward, PhD, Sport Commerce, Director of Bureau of Sport and Leisure Commerce, The Kemmons Wilson School, University of Memphis

Prof. Barbara Burgess-Lefebvre, M.F.A. in Directing, Theatre and English professor in the Department of Arts and Humanities, School of Informatics, Humanities and Social Sciences, Robert Morris University

A Spoonful of Sugar helps the Medicine (of interdisciplinary education and applied research) go down!

How two faculty members, in different fields and schools, and in different universities, use an interdisciplinary approach and Disney to educate their honors students.

"For the strength of the Pack is the Wolf, and the strength of the Wolf is the Pack." -Mowgli (Jungle Book)

The two courses are taught with an interdisciplinary focus which reflects the variety of majors represented in our students. Guest lecturers provide content area that support the knowledge areas of the professors:

Disciplines studied in the RMUclass include:

- *Storytelling
- *Performance
- *Art Design
- *Tourism and Hospitality
- *Engineering
- Marketing
- *Cyber Security
- *Management and Leadership

Disciplines studies in the Memphis class include:

- Psychology
- *Sociology
- •Fandom
- Management
- Marketing/Promotion
- Strategy
- Media Studies (discussions of projects released by Disney)



-Rapunzel (Tangled)
What is the approach to the material and how does the course use Disney as the means to teach?

"We keep moving forward, opening new doors, and doing new things, because we're curious, and curiosity keeps leading us down new paths." -Walt Disney

A Disney Class? How did your university allow such frivolity?

At RMU, the Walt Disney World class is an honors seminar dass. Students in the honors program elect to take a seminar class and the courses offered are within a professor's unique research area. I was approached in 2015 with a request to create a team-taught course focusing on Disney. I quickly found that "Disney," as a whole, was much too large in scope and narrowed the focus to Walt Disney World. I team-taught with Professor Nell Hartley from the Business department. She was a lover of Disney and handled the "leadership and management" part of the course; while I covered the storytelling and fandom sections of the course. Prof. Hartley retired after that semester and left all of her lecture notes and thoughts; since then, I have taught the course solo.

In Memphis, the class is part of the Helen Hardin Honors College. Within the school, honors forum dasses are offered to allow students to take classes outside of their traditional major or general education classes. As faculty in the Sport Commerce program, I regularly use the Walt Disney Company in my marketing and fandom dasses. Based on my interest in the company and use of it in my classes, a colleague encouraged me to teach an honors dass on Disney. In Spring 2018, I started teaching the dass, and have been allowed to do so on a semester basis (some as a 1 hour credit, some as a 3 hour credit) since Spring 2020. Further, a similar fandom class on the Walt Disney Class is also being proposed for me to teach within my program of study.

At RMU, honors students are expected to cap their honors experience with a piece of original research or a creative project. Many of the honors students find the capstone project overwhelming and drop out of the program before its completion. The WDW course provides an introduction to research by requiring a substantial (20 page) paper of original research or an equivalent creative project. By opening the door to appealing studentled research in this course, they learn that academic research, when focused on a student's passion, is exciting and fulfilling. Research/creative projects have included: -A comparison of fandoms of Disney and Apple.

-A creation of a new Pet adoption themed attraction (featuring many of Disney's dogs) -Many new World Showcase pavilions (Brazil, Russia, Greece, etc.)

 -A critical look at the emotional and financial value of theming at Disney resorts.
 -The impact of portraying a Disney face character on disordered eating.

At Memphis, honors students are expected to take at least one honors forum class during their time at the university. Being a class based on fandom, I do not require a book for the course. Instead, students are required to watch assigned programs on Disney+ and through the YouTube channel or Being a Fan of Disney Podcast that I produce. The YouTube videos and podcast episodes feature class discussions and lectures, or visits by 'friends of the class,' individuals who share their fandom for the Walt Disney Company in its many facets. On a weekly basis, students are expected to watch/listen to at least two visits or lectures and produce a discussion post on relevant topics. Class time is spent discussing what it means to be a fan of Disney, the latest news with the company, and/or discussing and voting on topics such as favorite Marvel Character and Project, favorite Disney/Pixar movie, favorite WDW attraction, and favorite Disney movie.

In addition to the discussion posts, students complete two case studies meant to foster critical and creative thought. Specifically, the students write one paper detailing what MCU superhero(s) they identify with and why (paper available at QR Code below), and another on how they believe Disney influences fans, entertainment, and society.

"To Infinity and Beyond"
Buzz Lightyear (Toy Story)
Takeaways from a Disney class:

At RMI

- Knowledge about some effective leadership strategies – and some that failed. Applying those strategies to working with colleagues on projects
- Being empowered to chase dreams talking to Disney engineers, performers and those who focus on Disney without depending on them for a paycheck
- Learning the power that storytelling has in a business and the ability to apply storytelling in their education, job searching, and lives
- *And getting to be the "expert" for every family trip!

At Memphis:

- * Students learn more about the company and its many facets of operation.
- Students are encouraged to reflect on the influence of the company on themselves and also on society.
- Students engage in discussion-sometimes critical, sometimes whimsical- about the company.
- *Overall, the students hopefully leave the class understanding what fandom means, and that if fandom brings joy to someone-without hurting themselves or anyone else; it is generally a good thing because it increases happiness and contribution to a civil society.











Prelicensure Nursing Students' Usage and Perceptions of Medical Marijuana

Dr. Jessica L. Kamerer EdD, MSN, RNC-NIC, Dr. Nadine Englert PhD, MSN, RN, Dr. Stephen Foreman, PhD, JD, MPA Nancy Tamilia MSN, RN SNEHS, Robert Morris University



Introduction

Marijuana use medically is still considered illegal by federal law which classifies it as a Schedule I Drug under the Substance Control Act (Hansen, Alas & Davis, 2022). However, states individually have been legalizing it since 2012 for recreational and medical use. The majority of states in the United States have legalized medicinal marijuana (Kurtzman, Greene, Bigley & Drenkard, 2022). There has been research conducted with nursing students on recreational substance use reported. A study of 4,033 nursing students by Boulton and O'Connell (2017) reported past-year marijuana use by nursing students at 18%. In an earlier study by Baldwin et al. (2009), nursing students also reported that within the past year they 19.8% experienced blackouts, 6.3% went to class or work while under the influence, and 3.9% administered patient care while under the influence of controlled substances.

With rates of prescriptions and reported use increasing, it is likely nursing students may also be using medicinal marijuana. However, research is lacking on the use of medical marijuana, current or potential, by students while enrolled or planning to enroll in pre-licensure nursing programs. Use in this population could lead to challenges for schools of nursing (SON) such as monitoring medicinal versus recreational use, reporting use to clinical agencies hosting nursing students for educational experiences as necessary, policy creation and implementation, and adherence to state boards of nursing regulations and quidelines.

Participants Gender The or Blooking Mindeling Program Alterdity Program in East with England Medical Marylane Medi

Methods


Purpose: To investigate the usage, or interest in using, medicinal marijuana by pre-ficensure nursing students to enable schools of nursing (SON) to identify policy and management needs. A secondary purpose is to review participants' knowledge and perceptions of medical marijuana use by pre-ficensure nursing students. Sample


- Prelicensure nursing students enrolled in or potentially enrolling in undergraduate nursing programs
- 36 participants
- Instrument
- Investigator created survey
- Questions based on previous literature and specialist opinion
- Participants knowledge and usage will be measured using fixed-alternative questions. Perceptions are assessed by Likert scale items (response sections are Strong Agree, Agree, Disagree, and Strongly Disagree)

Results: Usage

Please see results in tables below related to student usage of medical marijuana.

would use medical marijuant. If these recommended by a healthcare presents.








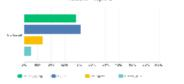
Results: Knowledge


Related to participant knowledge of related medical marijuana policy:

- 58.3% were not aware if their nursing program had policies or restrictions related to student medical marijuana use
- 52.8% were not aware if clinical agencies related to their nursing program had policies or restrictions related to student medical marijuana use
- 91.7% were required to participate in drug testing by their nursing program
- 97.2% would discontinue using medical marijuana if it jeopardized their ability to participate in the nursing program

86.1% of respondents indicated their program of study did not include, or they did no know it if it included, formal education on medical marijuans use. 55% indicated they strongly agreed or agreed they understood how medical marijuans use was addressed in their school related policies. Please see results in tables below related to nursing student knowledge of medical marijuana.







Results: Perceptions

Related to participant perceptions of medical marijuana use by healthcare workers:

- 38.9% strongly agreed or agreed they were concerned about dependence/addiction potential of medical marijuana
- 77.8% strongly agreed or agreed nursing students should be permitted to use medical marijuans for approved medical conditions, 80.6% strongly agreed or agreed licensed healthcare providers should be permitted and 94.4 % strongly agreed or agreed patients should be permitted

Given students were participants, they were also asked about their concerns related to their role and students and how they would be perceived if they used medical marijuana.

- 77.8% strongly agreed or agreed they would be concerned use could influence their status in a nursing program
- 77.8% strongly agreed or agreed they would be concerned about participating in clinical based education while using medical marijuana
- 77.8% strongly agreed or agreed they would be concerned about nursing instructors judging or beating them negatively, 75% that potients would do so, 38.9% that classmates would do so, 77.8% that other licensed healthcare providers would do so

Conclusion

This survey is ongoing, and data is continuing to be collected. Results thus far though demonstrate potential use and concerns related to use in prelicensure nursing students of medical marijuana. The respondents indicate a high level of knowledge related to medical marijuana, yet the majority also indicate a lack of formal education. This could indicate that their knowledge is inaccurately self assessed, or that they are gaining knowledge from source outside of their programs. Further research should be conducted on this. There also seems to be a majority in favor of use by students, patients and healthcare providers. However, the majority are also concerned with their use by peers, instructors, patients and other providers.



Does A Private School Education Have Premiums in the Corporate Executive Labor Market? Yao Zhang

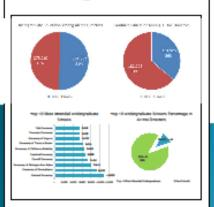


RBUS, Robert Morris University

Introduction

The paper examines whether attending a private school has a positive effect on the career outcomes of individuals in the corporate executive labor market. The research uses data from a sample of over 500,000 directors and 8,000 executives to analyze the relationship between holding an undergraduate/graduate degree from private universities and CEO compensations.

Figure #1



Methods

The study uses archival data from specialized databases:

BoardEx - board of members (directors) Execucomp - corporate executives' compensations Compustat - public companies'

financial statements CRSP - public companies' stock prices

Here are some research methodologies used to analyze archival data in these databases:

Descriptive statistics Longitudinal analysis Comparative analysis Regression analysis

Figure #2

	Private U Degree	Public U Degre
Total Compensation (S In thousands)	6,705.59	6,500.60
Salary (5 in thousands)	742.28	709.29
Bonus (5 in thousands)	499.47	998.29
Value of Stock Awards (S in thousands)	2,794.14	2,468.42
Options Cranted (5 in thousands)	0,297.16	2,174.99
Total Azzetz (5 In millions)	19,180.05	9,851.68
Sales/Revenue (5 in millions)	5,626.21	5,200.48
ROA	1.99%	2.97%
MV (5 in millions)	8,775.25	8,095.91

Regression

Dependent Var: TOTAL Compensation

Variable:	Straneter	514
hecrosp:	4,945.4	- 1000
Private Borony	1,685.0	8,6499
Lag. Total CDO Compersation	13.7	1105
H114	1,155.01	5.5042
MV	13.7	212
sulz.	0.07	0,0006
120 Car	1,242.29	03560
CeO_Teury	(78,47)	3.16
Incinery Fixed Mileda	1.5	
Histori Year Pixed Officers	rice	
K-Scaure	3.95	

Results

The study finds that private school attendance does indeed have a positive effect on career outcomes. Specifically, candidates with a private university degree are more likely to be selected as directors in public companies. Executives who attended private school on average annually earn \$1.3 million more than those who only attended public universities. Additionally, the study does not find that graduate degrees have any extra benefits in the corporate executive labor market.

Conclusions

The authors suggest that the advantages of a private school education may stem from various factors, such as greater social networks, better educational resources, and higher-quality teachers. They also note that the advantages of a private school education may be perpetuated through alumni networks and other forms of social capital.

Overall, the paper suggests that attending a private school can confer significant advantages in the corporate executive labor market, particularly for individuals who attend elite private schools. The findings have implications for policymakers and educators who are interested in promoting equal opportunities in the labor market.

Bibliography

If you want to list your bibliography here (many don't list this unless they are referred in the poster)

In the Eye of the Sufferer:

Perceived Motivation of Compassion and Impacts

Hongguo Wei¹ Jason Kanov²

¹ RSBUS, Robert Morris University ² Western Washington University

Introduction

The sufferer's (receiver) perception of the compassion giver's motives is absent (Dutton et al., 2014)

- 1) The appraisal process may determine the actual responses of the observer (Atkins & Parker, 2012).
- 2) Not only voluntarily personalized behavior is involved, but also forcible and impersonalized institutional behavior (ZUCHOR, 1987).

Other-orientation (concern for others) and selforientation (concerns for oneself) coexist in the person engaging in prosocial behavior (De Drou & Nauka, 2009; Valsh et al., 2016).

<u>Research question:</u> How does a sufferer's perception of the compassion giver's motivation affect the sufferer's subsequent experience at work?

Figure 1 Theoretical Model





Table 1 Summary of Studies

Pilot studies (1-2) Collected compassion stories (MTurk; business students)	Examine whether the motives in compassionate acts are more complicated than the pure other-orientation. How sufferers' perceptions of a compassion givers' motives related to their experiences of compassion.
Study 1 Recall design (employed workers; N=186)	Examine the role of the sufferer's perceived self-oriented vs. other-oriented motives and their impact on the sufferer's positive experience at work.
Study 2 Vignette-based experimental design (Prolific: N=229)	Validate the relationship between the sufferer's perceived self- orientation vs. other-orientation in compassion, and how the sufferer's expected compassion plays a role.


Study 1 Results

Figure 2 Other vs. Self-Orientation




Self-oriented and other-oriented compassion are independent and coexist.

Figure 3 Model Results



But the three-way interaction was significant (b = -.26, p < .05).

Figure 4 Three-way Interactions



Study 2 Results

Table 2 Analysis Results

Variables	Emotional engagement		Affect-based trust		Job satisfaction	
	b	SE	b	SE	b	SE
Frustration	.01	.08	.06	.07	.01	.07
Grief	18	.11	11	.10	20	.11
Perceived other-oriented motives (POO)	1.34***	.10	1.32***	.08	1.31***	.09
Perceived self-oriented motives (PSO)	62***	.09	61***	.08	62***	.09
Expected compassion (EC)	.11*	.05	.12**	.05	.09	.05
POO x PSO	.93***	.19	1.18***	.16	.98***	.19
POO x EC	.23*	.10	.21*	.08	.23*	.09
PSO x EC	20*	.10	21**	.08	28**	.10
POO x PSO x EC	.37	.19	.18	.17	.30	.19

Figure 5 Interaction Plots





Figure 6 Additional Analyses



Conclusions

- Sufferers are not passive recipients of compassion. Understand compassion appraisal from the sufferers' perspective (Alkins & Parker, 2012).
- Self-oriented motives may comingle with other-oriented motives in any instance of compassion, which does not necessarily compromise compassion's efficacy.

Practical Implications

- It is ok for employees/organizations to have self-oriented motives for engaging in compassion as long as they also have high other-oriented motives.
- For employees/organizations with too much emphasis on self-orientation, it is important to bring in other-orientation.
- Cultivate and convey feelings of empathic concern when displaying compassion interpersonally and when designing and implementing compassionate systems and structures.

References

Atkins PW and Parker SK (2012) Understanding individual compassion in organization The role of appraisals and psychological flexibility. Academy of Management Review, 37: 524–546.

De Dreu CK and Nauta A (2009) Self-interest and other-orientation in organizational behavior: Implications for job performance, prosocial behavior, and personal initiative. *Journal of Applied Psychology*, 94: 913–926.

Dutton JE, Workman KM and Hardin AE (2014) Compassion at work. Annual Review of Organizational Psychology and Organizational Behavior, 1: 277–30.

Vaish R, Liao QV and Bellotti V (2018) What's in it for me? Self-serving versus otheroriented framing in messages advocating use of prosocial peer-to-peer services. International Journal of Human-Computer Studies, 109: 1–12.

Zucker LG (1987) Institutional theories of organization. Annual Review of Sociology, 13: 443–464.

Esports and Physics Misconceptions

Gavin Buxton¹, Armand Buzzelli², Marina Fontolan³ & Alexander Gagnon⁴



Abstract

Forces, velocities and accelerations. Friction and circular motion. Physics can be hard for students. So we used our Esports suite and physically realistic racing car simulations as an opportunity for students to physically feel and experience the physics of extreme driving conditions.

Physics of Racing Cars

Imagine as you turn a corner. The car (and everything within) appears to be pushed outwards. It isn't. This misconception and the role of static friction when drifting can be difficult for student to visualize. To help students elucidate the role of frictional forces in racing cars we made use of our Esports suite with racing car simulations.

Esports and iRacing



RMU's dedicated Esports center is an ideal space to to teach introductory physics principles in an non-traditional setting. This gives our students a tactile experience that immerses participants in a sensory adventure that includes seeing, hearing, and feeling what it is like to be a racing car driver.

iRacing and Physics Students

Our physics students met at RMU's Esports facility on campus and participated in an iRacing simulator session where we were able to experience and discuss physics concepts.





Conclusions

The Esports environment provided us with a framework for exploring different teaching techniques and the students a framework for discussing the physics. We found the use of our increasingly popular Esport facilities to enhance and enrich traditional class instruction.

Acknowledgments

A huge thanks to our iRacing team for sharing their expertise and equipment!

¹ Science Department, ² Director of Campus Recreation, ³ University of Campinas (Rooney Scholar in Spring 2022), ⁴ Club Sports Marketing and Recruitment Coordinator.

[&]quot;Get Behind the Wheel: Esports and Physics Misconceptions," accepted for publication in The Physics Teacher.